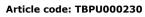
Technical datasheet

PU Linear QST 8M Steel NT 32



General information

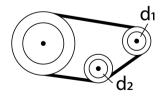


Productgroup	Timing belts, PU Linear			
Industry segment	Building materials; Appliances; Container & packaging			
Main product feature	Low noise, Positive drive, Self-alignment, Wear resistant			
Belt construction				
Tension member		steel		
Material	body	Polyurethane		
Surface	tooth side	Polyamide fabric		
	back side	Polyurethane		
Characteristics				
Food Grade (FG)	no			
Antistatic (AS)	no			
Oil & Fat resistance	yes			

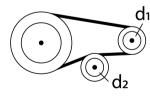
Tooth	profile		QST8M			
	pitch		8	mm	0.31	in.
Hardness body material	ISO 868		92A	Shore		
Belt thickness			5.33	mm	0.21	in.
Coefficient of friction	tooth side to steel	dynamic	0,3			
Operating temperature	continuous	from / to	-10 / 80	°C	14 / 176	°F
Minimum pulley diameter	A) without counter flexing	number of teeth, t1	20			
		d1	49.55	mm	1.95	in.
		d2	250	mm	9.84	in.
	B) with counter flexing	number of teeth, t1	20			
		d1	49.55	mm	1.95	in.
		d2	180	mm	7.09	in.
Belt width			32	mm	1.26	in.
Endless length	minimum		500	mm	19.69	in.
Manufacturing length	standard		100000	mm	328.08	ft.

Reference images

A) without counter flexing



B) with counter flexing



Fabrication

This information on the fabrication options is general, please contact Ammeraal Beltech for the specific fabrication possibilities of the timing belt of your choice.

Open end, prepared splice, spliced endless with mechanical fastener or a pin joint fastener.

Cleats welded or mechanically attached, metal teeth, guides welded or glued.

Covers can be welded, glued, coated or vulkanized onto the back side of the timing belt.

Thermoplastic covers can be embossed. Perforations, lateral and logitudinal slots, lateral and longitudinal profiles.

Additional Information

Tooth profile according to standard: metric ISO 17396, imperial ISO 5296-1, curvilinear ISO 13050, depending on the belt type.

This sheet contains typical values, which apply to a temperature of approx. 20 °C (68 °F), unless otherwise stated, individual data may differ. Consult our specialists for further information like technical calculations. Instructions regarding joining, storage & maintenance and tracking & tensioning.

Standard belt width [mm]	Allow. tensile load Linear open end & Torque [N]		Spring force [N]
Speed rpm [1/min]	Specific tooth force [N/mm]	Specific power [W/mm]	
Standard			

Because of continuous development, the presented data is subject to alteration. This data replaces that included in previous publications. Ammeraal Beltech excludes any liability for the incorrect use of the above stated information. Subject to the general terms and conditions of sale and delivery, as applied by its operating companies, are all activities performed and services rendered by Ammeraal Beltech.