PU Linear H Aramid NT

Article code: TBPU000118



General information	
Productgroup	Timing belts, PU Linear
Industry segment	General industry; Container & packaging; Wood: Panel board
Main product feature	Low friction tooth side, Low noise, Positive drive, Wear resistant

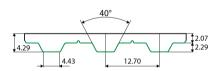
Belt construction		
Tension member		aramid
Material	body	Polyurethane
Surface	tooth side	Polyamide fabric
	back side	Polyurethane

Characteristics			
Food Grade (FG)	no		
Antistatic (AS)	no		
Oil & Fat resistance	yes		

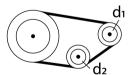
Technical data						
Tooth	profile		Н			
	pitch		12.7	mm	0.5	in.
Hardness body material	ISO 868		92A	Shore		
Belt thickness	total		4.3	mm	0.17	in.
Belt weight			3.5	kg/m²	0.72	lbs/ft²
Coefficient of friction	tooth side to steel	dynamic	0,3			
Operating temperature	continuous	from / to	-10 / 80	°C	14 / 176	°F
Minimum pulley diameter	A) without counter flexing	number of teeth, t1	14			
		d1	55.23	mm	2.17	in.
		d2	50	mm	1.97	in.
	B) with counter flexing	number of teeth, t1	20			
		d1	79.48	mm	3.13	in.
		d2	65	mm	2.56	in.
Belt width	maximum		101.6	mm	4	in.
Endless length	minimum		500	mm	19.69	in.
Manufacturing length	standard		100000	mm	328.08	ft.

Reference images

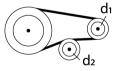
Side view



A) without counter flexing



B) with counter flexing



Fabrication

This information on the fabrication options is general, please contact Ammeraal Beltech for the specific fabrication possibilities of the timing belt of your choice.

Open end, prepared splice, spliced endless with mechanical fastener or a pin joint fastener.

Cleats welded or mechanically attached, metal teeth, guides welded or glued.

Covers can be welded, glued, coated or vulkanized onto the back side of the timing belt.

Thermoplastic covers can be embossed. Perforations, lateral and logitudinal slots, lateral and longitudinal profiles.

Additional Information

Tooth profile according to standard: metric ISO 17396, imperial ISO 5296-1, curvilinear ISO 13050, depending on the belt type.

This sheet contains typical values, which apply to a temperature of approx. 20 °C (68 °F), unless otherwise stated, individual data may differ. Consult our specialists for further information like technical calculations. Instructions regarding joining, storage & maintenance and tracking & tensioning.

Standard belt width [mm]	Allow. tensile load Linear open end & Torque [N]	Allow. tensile load Linear welded endless [N]	Spring force [N]
12.7	830	415	175000
19.1	1250	625	280000
25.4	1650	825	385000
38.1	2480	1240	580000
50.8	330	1650	768000
76.2	4900	2450	1180000
101.61	6300	3150	1570000

Speed rpm [1/min] Specific tooth force [N/mm] Specific power [W,	/mm]
0 4.53	0
25 4.352	0.023
50 4.235	0.045
75 4.104	0.065
100 4.011	0.085
150 3.845	0.122
200 3.722	0.158
3.507	0.223
400 3.341	0.283
500 3.205	0.339
750 2.952	0.469
1000 2.755	0.583
1250 2.603	0.689
1500 2.477	0.786
1750 2.369	0.878
2000 2.274	0.963
3000 1.984	1.26
4000 1.775	1.503

Standard

Because of continuous development, the presented data is subject to alteration. This data replaces that included in previous publications. Ammeraal Beltech excludes any liability for the incorrect use of the above stated information. Subject to the general terms and conditions of sale and delivery, as applied by its operating companies, are all activities performed and services rendered by Ammeraal Beltech.