PU Linear HTD5M Steel NT

Article code: TBPU000084



General information	
Productgroup	Timing belts, PU Linear
Industry segment	General industry; Container & packaging; Paper & print
Main product feature	Low friction tooth side, Low noise, Positive drive, Wear resistant

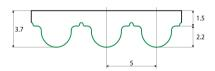
Belt construction		
Tension member		steel
Material	body	Polyurethane
Surface	tooth side	Polyamide fabric
	back side	Polyurethane

Characteristics	
Food Grade (FG)	no
Antistatic (AS)	no
Oil & Fat resistance	yes

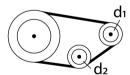
Technical data						
Tooth	profile		HTD5M			
	pitch		5	mm	0.2	in.
Hardness body material	ISO 868		92A	Shore		
Belt thickness	total		3.6	mm	0.14	in.
Belt weight			4.8	kg/m²	0.98	lbs/ft²
Coefficient of friction	tooth side to steel	dynamic	0,3			
Operating temperature	continuous	from / to	-10 / 80	°C	14 / 176	°F
Minimum pulley diameter	A) without counter flexing	number of teeth, t1	16			
		d1	24.32	mm	0.96	in.
		d2	50	mm	1.97	in.
	B) with counter flexing	number of teeth, t1	20			
		d1	30.69	mm	1.21	in.
		d2	50	mm	1.97	in.
Belt width	maximum		100	mm	3.94	in.
Endless length	minimum		500	mm	19.69	in.
Manufacturing length	standard		100000	mm	328.08	ft.

Reference images

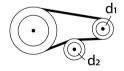
Side view



A) without counter flexing



B) with counter flexing



Fabrication

This information on the fabrication options is general, please contact Ammeraal Beltech for the specific fabrication possibilities of the timing belt of your choice.

Open end, prepared splice, spliced endless with mechanical fastener or a pin joint fastener.

Cleats welded or mechanically attached, metal teeth, guides welded or glued.

Covers can be welded, glued, coated or vulkanized onto the back side of the timing belt.

Thermoplastic covers can be embossed. Perforations, lateral and logitudinal slots, lateral and longitudinal profiles.

Additional Information

Tooth profile according to standard: metric ISO 17396, imperial ISO 5296-1, curvilinear ISO 13050, depending on the belt type.

This sheet contains typical values, which apply to a temperature of approx. 20 °C (68 °F), unless otherwise stated, individual data may differ. Consult our specialists for further information like technical calculations. Instructions regarding joining, storage & maintenance and tracking & tensioning

Standard belt width [mm]	Allow. tensile load Linear open end & Torque [N]	Allow. tensile load Linear welded endless [N]	Spring force [N]
10	880	440	220000
15	1320	660	330000
20	1750	875	450000
30	2600	1300	690000
50	5060	2530	1265000
85	8600	4300	2120000
100.1	10120	5060	2530000

Speed rpm [1/min]	Specific tooth force [N/mm]	Specific power [W/mm]
0	3.68	0
25	3.588	0.007
50	3.545	0.015
75	3.5	0.022
100	3.452	0.029
150	3.37	0.042
200	3.27	0.055
300	3.125	0.078
400	3.017	0.101
500	2.931	0.122
750	2.753	0.172
1000	2.605	0.217
1250	2.479	0.258
1500	2.371	0.296
1750	2.278	0.332
2000	2.191	0.365
3000	1.923	0.481
4000	1.723	0.574

Standard

Because of continuous development, the presented data is subject to alteration. This data replaces that included in previous publications. Ammeraal Beltech excludes any liability for the incorrect use of the above stated information. Subject to the general terms and conditions of sale and delivery, as applied by its operating companies, are all activities performed and services rendered by Ammeraal Beltech.